

HEKTAR REIT FIRST QUARTER 2008 FINANCIAL RESULTS PRESENTATION

HEKTAR ASSET MANAGEMENT SDN BHD

5 MAY 2008



Disclaimers

The material that follows is a presentation of general background information about the activities of the Hektar Group (including Hektar REIT and any other affiliates) as at the date of this Presentation.

The information contained herein is given in summary form solely to provide an understanding of the business of the Hektar Group and does not purport to be complete. You should conduct your own investigation and analysis of the Hektar Group and other data contained in this Presentation. It is not intended to be relied upon as advice for investment or invitation to invest in the Hektar Group or an evaluation of the Hektar Group. No representation, warranty, express or implied, is made and no reliance should be placed on the accuracy, fairness or completeness of the information contained herein. This Presentation may contain forward-looking statements that involves risks and uncertainties. Actual future results may vary materially from those expressed in forward-looking statements as a result of a number of risks, uncertainties and assumptions. You are cautioned not to place undue reliance on these forward-looking statements, which are based on the Manager's current view of future events.

Whilst we have used our best endeavour and exercised reasonable diligence in collating information from public domain, we have not independently verified the accuracy of such information.

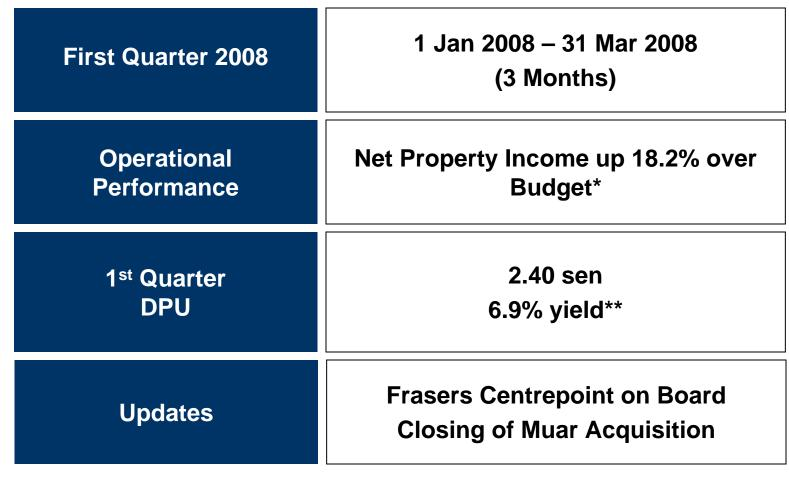
Hektar Group and its affiliates or any of its directors, officers and employees shall not accept any responsibility for any errors or omission in this Presentation and shall not be liable for any loss or other consequence of any reliance upon the whole or any part of the contents of this Presentation thereon.



Financial Summary



Financial Summary – First Quarter 2008



^{*}As per Hektar REIT Prospectus dated 15 November 2006.

^{**} Based on DPU (annualised) and closing price of RM1.40 on 30 April 2008. DPU = Dividend Per Unit



Distribution Details

Hektar REIT Quarterly Dividend Timeline

Distribution Period

1 January 2008 – 31 March 2008

Quarterly DPU

2.40 sen

Notice of Entitlement

5 May 2008

Ex-Dividend Date

16 May 2008

Book Closure Date

21 May 2008

Distribution Payment Date

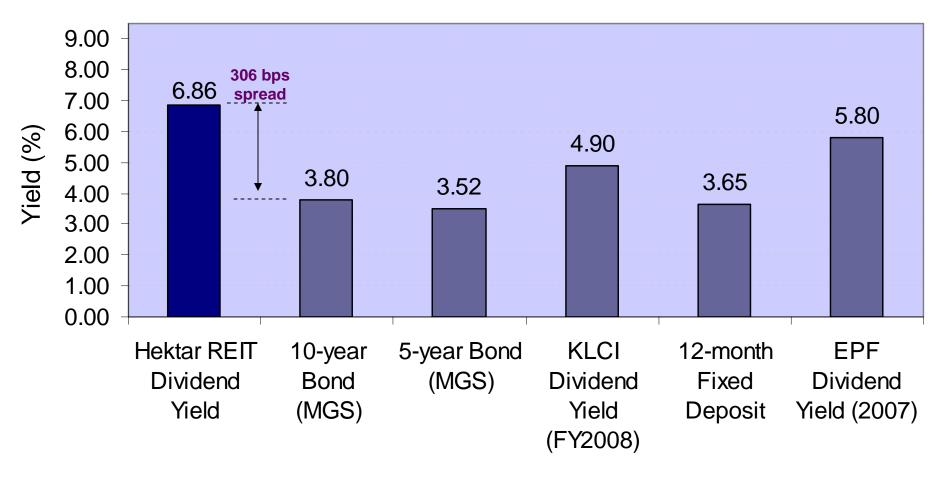
3 June 2008



Comparative Yields - Malaysia

Hektar REIT Dividend Yield Spread (FY2008)

Traded at a 306 bps spread over MGS 10-year as at 30 April 2008





Frasers Centrepoint on Hektar Board

- Hektar Asset Management Board Size Expanded to 8
- 2 Directors from Frasers Centrepoint Asset Management (Malaysia)
- First Joint Board Meeting on 5 May 2008

Portfolio Updates

- Turnover Rent for FY2007: RM0.42 million
- Continuing Sold Lot Acquisitions
 - 1Q08: Lot acquired in Subang Parade for RM0.88 million

Acquisition Updates

- Muar Acquisition completed on 30 April 2008
 - Management Transition in Progress
- Continuing Due Diligence Initiatives on retail throughout Malaysia



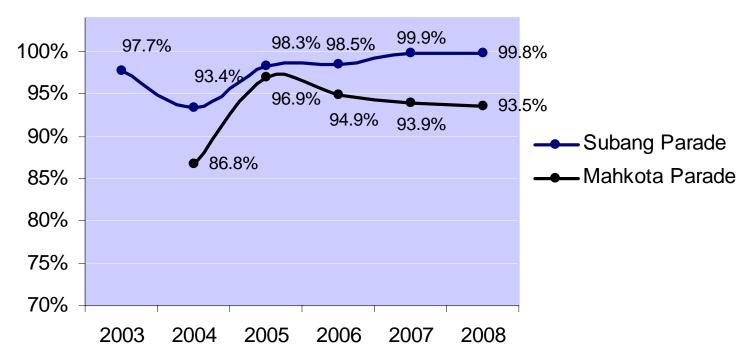
Portfolio Performance



Hektar's Portfolio - Occupancy

Portfolio occupancy holding well as of 1Q 2008

Property	As of 31 December 2003	As of 31 December 2004	As of 31 December 2005	As of 30 September 2006	As of 31 December 2007	As of 31 March 2008
Subang Parade	97.7%	93.4%	98.3%	98.5%	99.9%	99.8%
Mahkota Parade		86.8%	96.9%	94.9%	93.9%	93.5%
Total / Overall	97.7%	91.3%	97.6%	96.7%	96.9%	96.6%





Hektar's Portfolio – Rental Reversions

First Quarter 2008 – Rental Reversions Flat

- Reversions flat in Melaka market (Mahkota Parade)
- Reversions 8% in Subang Parade for renewals / new tenancies
- 1Q08: Total of 18 renewals / new tenancies representing 4% of NLA

First Quarter	No. of New			%
(3 months)	Tenancies /	NLA	% of Total	Increase / (Decrease) Over
(Ending 31 March)	Renewals	(sq ft)	NLA	Previous Rent Rates
Subang Parade	3	16,824	4%	8%
Mahkota Parade	15	22,348	5%	-1%
Portfolio Total / Average	18	39,172	4%	1%



Hektar's Portfolio – Tenancy Expiry Profile

Hektar's Tenancy Expiry Profile 2008 – 2011

By Property (as of 31 March 2008)



Subang Parade	No. of	NLA of tenancies	NLA of tenancies	% of Total
For Year Ended	Tenancies	expiring	expiring as % of	Monthly Rental
31 December	Expiring	(sq ft)	total NLA	Income*
FY 2008**	29	223,224	47%	31%
FY 2009	31	47,425	10%	19%
FY 2010	42	135,174	28%	34%
FY 2011	17	61,195	13%	13%



Mahkota Parade	No. of	NLA of tenancies	NLA of tenancies	% of Total
For Year Ended	Tenancies	expiring	expiring as % of	Monthly Rental
31 December	Expiring	(sq ft)	total NLA	Income*
FY 2008**	32	292,402	62%	47%
FY 2009	29	61,189	13%	21%
FY 2010	40	59,507	13%	29%
FY 2011	3	3,655	1%	2%

^{*} Based on monthly rental income for March 2008.

^{**}Major Anchor Tenant Parkson has tenancy renewal options for up to 9 years, commencing in 2008.

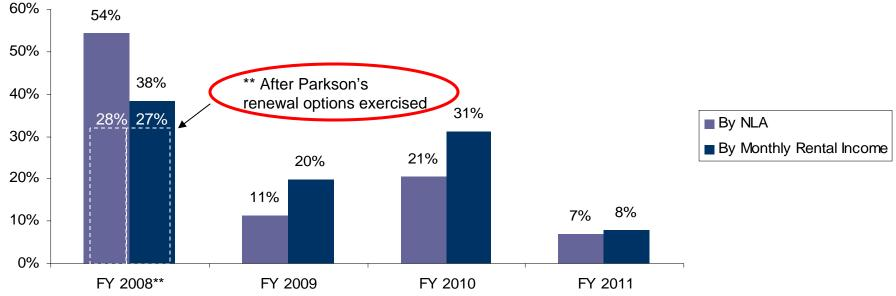


Hektar's Portfolio – Tenancy Expiry Profile

Portfolio Tenancy Expiry Profile 2008 – 2011

Combined Portfolio (as of 31 March 2008)

Portfolio	No. of	NLA of tenancies	NLA of tenancies	% of Total
For Year Ended	Tenancies	expiring	expiring as % of	Monthly Rental
31 December	Expiring	(sq ft)	total NLA	Income*
FY 2008**	61	515,626	54%	39%
FY 2009	60	108,614	11%	20%
FY 2010	82	194,681	21%	31%
FY 2011	20	64,850	7%	8%



^{*} Based on monthly rental income for March 2008. NLA = Net Lettable Area

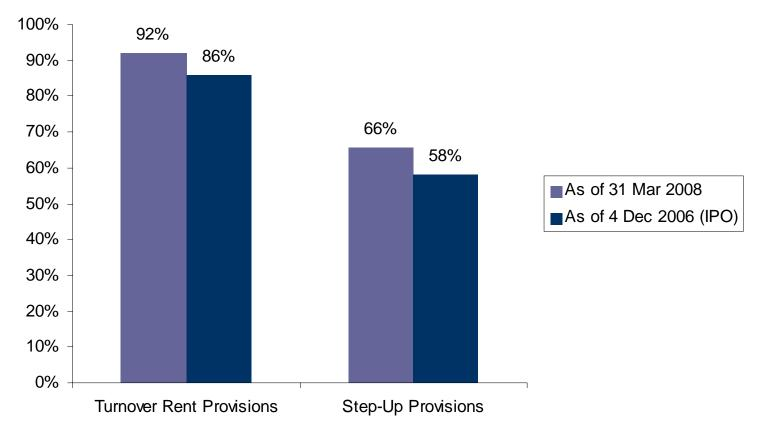
^{**}Major Anchor Tenant Parkson has tenancy renewal options for up to 9 years, commencing in 2008.



Hektar's Portfolio – Step-Up & Turnover

Hektar Tenancy Provisions

- Turnover Rent reported by 92% of tenancies vs 86% at IPO
- Step-Up provisions in 66% of tenancies vs 58% at IPO





Financial Results



Income Statement

Gross Revenues up 10.3% over budget

For Period 1 January 2008 – 31 March 2008

	Actual (RM '000)	Budget (RM '000)	Variance (%)
Gross Rental Income			
Revenue from Tenancy	17,041	15,663	+ 8.8%
Car Park	1,740	1,358	+ 28.1%
Gross Revenues	18,781	17,021	+ 10.3%
Direct Cost & Property Expenses			
Property Management Fees	(376)	(369)	- 1.8%
Assessment, Quit Rent & Insurance	(782)	(909)	+ 14.0%
Other Operating Expenses	(5,605)	(5,573)	6%
Total Property Expenses	(6,763)	(6,851)	+ 1.3%
Trust Fees & Expenses			
Manager's fee			
Base Fee	(372)	(348)	- 6.9%
Performance Fee	(434)	(407)	- 6.6%
Trustee's fee	(33)	(31)	- 9.1%
Valuation fee	(13)	(13)	0%
Administration expenses	(541)	(100)	- 441.3%
Total Trust Fees & Expenses	(1,393)	(898)	- 55.1%



Income Statement Summary – 1Q08

1st Quarter Net Property Income exceeds budget by 18.2%

For Period 1 January 2008 – 31 March 2008

First Quarter 2008	Actual (RM '000)	Budget (RM '000)	Variance (%)
Gross Revenue	18,781	17,021	+ 10.3%
Direct Cost & Property Expenses	(6,763)	(6,851)	+ 1.3%
Net Property Income (NPI)	12,018	10,171	+ 18.2%
Interest & Other Income	33	57	- 41.1%
Total Income	12,051	10,227	+ 17.8%
Trust Fees & Expenses	(1,393)	(898)	- 55.1%
Interest Expense	(1,929)	(2,691)	+ 28.3%
Net Income Before Tax - Realised	8,730	6,639	+ 31.5%
Net Income per Unit (sen)	2.73	2.07	31.5%



Balance Sheet (as of 31 March 2008)

	RM ('000)
Non Current Assets	
Investment Properties	559,405
Current Assets	
Accounts Receivable	963
Work In Progress	3,386
Other Debtor / Prepayment / Deposits	17,837
Cash and Bank Balances	16,137
	38,324
Total Assets	597,729
Current Liabilities	
Other Creditors & Accruals	2,116
Advances Received	427
Tenancy Deposits	16,318
Provision for income distribution	7,680
	26,541
	571,188
Financed by:	
Unitholders' Capital	328,137
Retained earnings - realised	3,460
Retained earnings - unrealised	43,842
Net Asset Value ("NAV")	375,438
Long Term Liabilities	
Borrowings	195,750
	571,188

No. of Units
320,001,000
Net Asset Value Per Unit
1.17
Unit Price, 31 March 2008
1.35
Premium / (Discount) NAV
15%
1070

Debt Structure
Al-Murabahah / OD
Gearing (Debt/GAV)**
32.7%
Interest Expense
4.95% (2008)

**Gearing Limited for Malaysian REITs: 50% of GAV (Gross Asset Value)







Hektar Asset Management Sdn Bhd Block A-2-4, Plaza Damas 60 Jalan Sri Hartamas 1 Sri Hartamas

50480 Kuala Lumpur

Investor Relations

MALAYSIA

+6 03 6201 1011

4 +6 03 6201 0012

www.HektarREIT.com

"Creating the places where people love to shop"