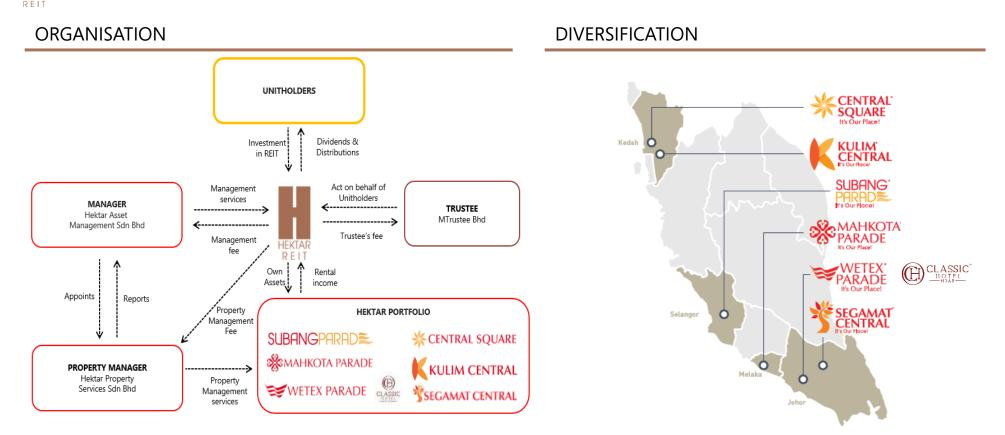
Creating The Places People Love



HEKTAR REAL ESTATE INVESTMENT TRUST 1Q 2023 RESULTS PRESENTATION 25 May 2023

Hektar REIT: Malaysia's First Retail-Focused REIT



DISCLAIMER: The material that follows is a presentation of general background information about the activities of Hektar REIT (including Hektar REIT's any other affiliates) as at the date of this Presentation. The information contained herein is given in summary form solely to provide an understanding of the business of Hektar REIT and does not purport to be complete. You should conduct your own investigation and analysis of Hektar REIT and other data contained in this Presentation. It is not intended to be relied upon as advice for investment or invitation to invest in Hektar REIT or an evaluation of Hektar REIT. No representation, warranty, express or implied, is made and no reliance should be placed on the accuracy, fairness or completeness of the information contained herein. This presentation may contain forward-looking statements that involves risks and uncertainties. Actual future results may vary materially from those expressed in forward-looking statements as a result of a number of risks, uncertainties and assumptions. You are cautioned not to place undue reliance on these forward-looking statements, which are based on Hektar REIT's current view of future events. Whilst we have used our best endeavour and exercised reasonable diligence in collating information from public domain, we have not independently verified the accuracy of such information. Hektar REIT and its affiliates or any of its directors, officers and employees shall not accept any responsibility for any errors or omission in this Presentation and shall not be liable for any loss or other consequence of any reliance upon the whole or any part of the contents of this Presentation thereon. The past performance of Hektar REIT is not necessarily indicative of the future performance of Hektar REIT.



- Performance Summary
- 02 Portfolio Performance
- Financial Results
- Portfolio Updates
- Corporate Social Responsibility

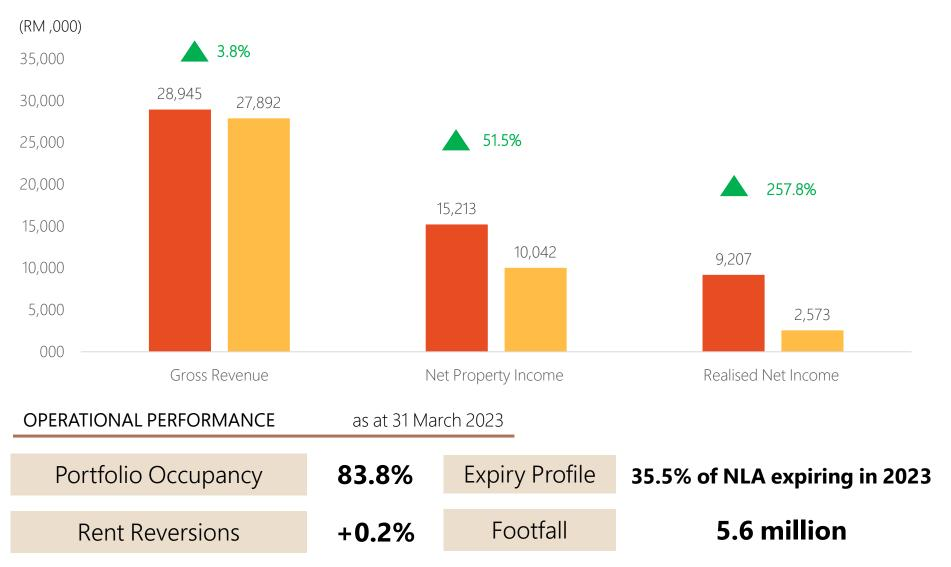
CLASSIC

CENTRAL





First Quarter (1Q23) vs Preceding Quarter (4Q22):



Performance Review (Quarterly vs Average)

Revenue | NPI | Realised Net Income (Quarterly vs Average)



REIT

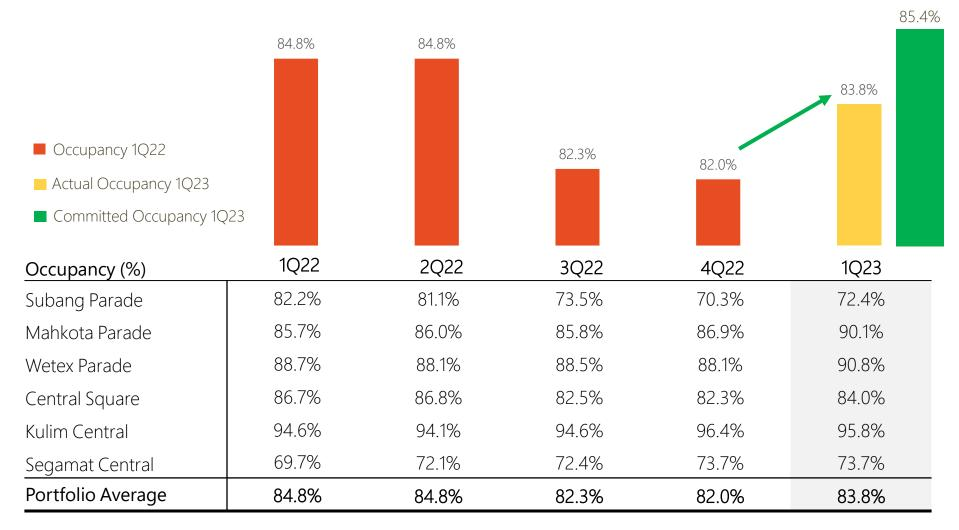


Portfolio Performance



HEKTAR

Average Portfolio Occupancy improved to 83.8%



Note:

1. Portfolio Average weighted by NLA.

2. Committed occupancy consist of signed letter of offers from new tenants and is expected to materialize in subsequent quarters in FY23.

MAHKOTA

KULIM

CLASSIC

First Quarter Positive Rental Reversions at 0.2%

- 78 new/renewed tenancies consisting of 14.0% of total NLA for the quarter ended 31 March 2023.
- Overall Portfolio reversions were positive due to positive reversion at Mahkota Parade & Kulim Central.
- Parkson, our anchor tenant at Mahkota Parade renewed at a positive reversion which is a testament of their strong commitment towards Hektar REIT.

First Quarter Ended 31 March 2023	Number of New Tenancies/Renewals	NLA (Sq. Ft.)	Percentage of Total NLA	Percentage Change Over Previous Rent Rates
Subang Parade	20	48,284	9.2%	(4.2%)
Mahkota Parade	16	171,427	32.9%	4.7%
Wetex Parade	10	11,467	6.6%	(9.1%)
Central Square	6	20,218	6.5%	(8.8%)
Kulim Central	24	33,834	11.3%	2.4%
Segamat Central	2	2,068	1.0%	11.9%
Total/Average	78	287,298	14.0%	0.2%

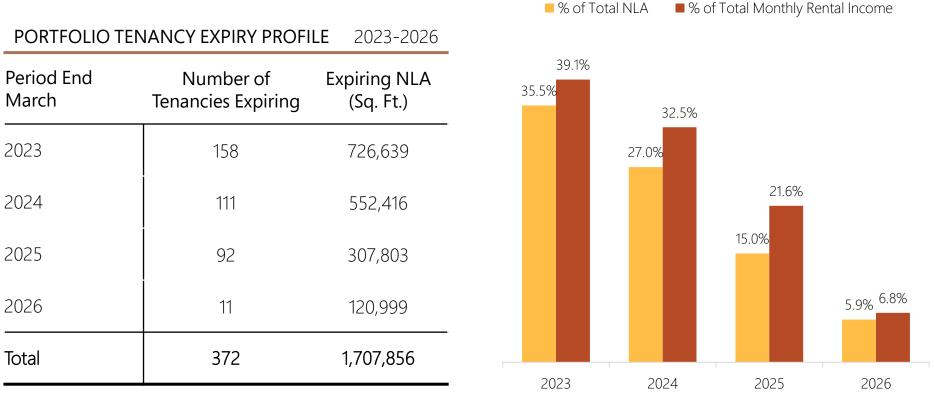
Note: Portfolio Average weighted by NLA.





A total of 158 tenancies are expiring in FY2023

- Represents 726,639 sq. ft. or about 35.5% of total NLA.
- Overall, a total of <u>78</u> tenancies covering 287,298 sq. ft. have been renewed as at 31 March 2023, representing 14% of total NLA.



ASSIC

Note:

1. Based on the total Net Lettable Area (NLA) of 2,047,490 sq. ft. as at 31 March 2023.

2. Based on monthly rental income for March 2023. Figures may not round to 100% due to misc. items.

HEKTAR R E I T

Positive Y-o-Y Growth for Footfall & Vehicle Count

('000) FOOTFALL 5,631 Higher Footfall Y-o-Y of 33% ▲ ٠ 4,217 Increase in Marketing Events & improved offerings ٠ has attracted higher footfall. 1Q22 1Q23 ('000) **VEHICLE COUNT** 904 Higher Vehicle count Y-o-Y of 6% ▲ • The increase in vehicle count is in tandem with the increase in visitor footfall. 849 1Q22 1Q23

Financial Results

(m)

Total a

CANES AV

MOND & GOD 1

MAHKOT PARADE

SEMBONI

Mahkota Parade, Melaka

Income Statement: Quarter Comparative

HEKTAR REIT

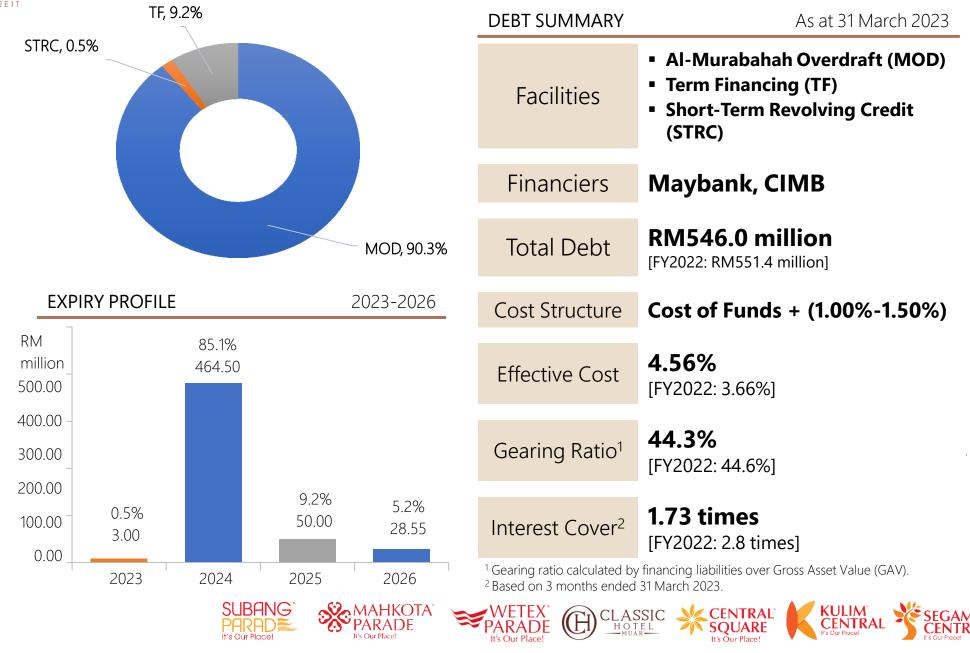
Income Statement	1Q23	4Q22	Variance
First Quarter 2023 (Unaudited)	(RM '000)	(RM '000)	(%)
Revenue	28,945	27,892	3.8%
Direct cost & Property expenses	(13,732)	(17,850)	23.1%
Net property income (NPI)	15,213	10,042	51.5%
Interest & Other income	649	768	(15.6%)
Trust fees & Expenses	(426)	(2,361)	81.9%
Interest expense	(6,228)	(5,876)	(6.0%)
Realised income before taxation	9,207	2,573	257.8%
Fair value adjustment of investment properties	-	-	-
Taxation	-	-	-
Net (loss)/income before tax	9,207	2,573	257.8%
Net income per unit (sen)	1.94	0.55	255.9%
- realised	1.94	0.55	255.9%



Balance Sheet

(Unaudited)	As at 31.03.2023 (RM '000)	As at 31.12.2022 (RM '000)	UNIT PRICE STATISTICS	as at 31 March 2023	
Non-Current Assets					
Investment properties	1,206,080	1,206,080	No. of Units	498,787,970	
Plant & Equipment	40	46	NO. OF OTITS	490,707,970	
	1,206,120	1,206,126			
Current Assets					
Trade receivables	5,368	4,492			
Other receivables, deposits and prepayments	3,616	1,737	Net Asset Value Per Unit	RM1.2031	
Cash and bank balances	16,771	23,153	rei Onit		
TOTAL ASSETS	1,231,875	1,235,507			
Long Term Liabilities					
Tenancy Deposit	25,730	25,582	Unit Price	RM0.685	
Deferred tax liability	28,231	28,231			
Bank borrowings	543,044	542,444			
	597,005	596,257			
Current Liabilities			Market Capitalisation	RM341,676,609	
Trade payables	8,363	5,653	•		
Other payables and accruals	20,207	23,157			
Tenancy deposits	3,215	3,479			
Bank borrowings	3,000	9,000	Discount to NAV	43.1%	
TOTAL LIABILITIES	631,790	637,545	Discount to NAV	43.170	
			Nata: Diagon refer to the Oversteriu		
NET ASSET VALUE	600,085	597,962	Note: Please refer to the Quarterly further details.	Results Announcement for	
Unitholders' capital	514,625	496,732			
Retained earnings – realised	51,198	66,968			
Retained earnings – unrealised	34,262	34,262			
TOTAL UNITHOLDERS' FUNDS	600,085	597,962			

Gearing Ratio improved to 44.3%



Portfolio Updates

CENTRAL SOL

THUNDER

9

entral Square, Kedah

danzo

TedOw

BRD

Refreshed retail offerings at Hektar Malls



4 Fingers, Mahkota Parade



A&J Jewellery, Wetex Parade



MarchCo 19, Wetex Parade



Alia Shahril Cosmetics, Kulim Central



Mix, Segamat Central



Xiong DI Minimart, Central Square



S Life, Segamat Central



Bateku, Subang Parade



Old Town, Wetex Parade

Marketing initiatives



Mahkota Parade: Little Scientist Exhibition



Subang Parade: YOUNI Market



Mahkota Parade: Gymnastic Competition



Mahkota Parade: Melaka Fashion Week



Segamat Central: Martial Art Competition



Hektar Malls: Chinese New Year Activities

Corporate Social Responsibility



Social: CSR Activities



Subang Parade: Chinese New Year celebration with children of Persatuan Rumah K.I.D.S and Rumah Charis



Mahkota Parade: Chinese New Year celebration at Salvation Army



Wetex Parade: Earth Hour Lights Off



Wetex Parade: 'OP Selamat 19-Kempen Rumah Selamat & Pencegahan Jenayah Sempena Tahun Baru Cina'













Social: CSR Activities



Wetex Parade: 'Pesta Bulan Mengambang' by Persatuan Jawa Parit Bugis Muar



Wetex Parade: Back-To-School Program by Parliament Muar



Mahkota Parade: Blood Donation Drive in collaboration with Cargill



Wetex Parade: Minda Muar in collaboration with Persatuan Kesihatan Minda Muar

CLASSIC

HOTEL











Social: CSR Activities



Central Square: Blood Donation Drive in collaboration with Malaysia Hindu Sangam, Kedah State & MHS Bedong Council



Kulim Central: Earth Hour Zumba in collaboration with Step In Fitness Centre



Kulim Central: Cervical Cancer Awareness in collaboration with $\ensuremath{\mathsf{LPPKN}}$



Segamat Central: 'Sumbangan Mangsa Banjir' in collaboration with Pejabat Daerah Segamat

CLASSIC

HOTEL













Investor Communications Hektar Asset Management Sdn Bhd Tel: +6 03 6205 5570

> Heb: www.HektarREIT.com 他Email: ir@HektarREIT.com



It's Our Place!

MAT







